### **PUPIL MEASUREMENT**

	( ,						
	Depressants Stimulants	Stimulants	Hallucinogens	Dissociative Anesthetics	Narcotic Analgesics	Inhalants	Cannabis
HGN	Present	None	None	Present	None	Present	None
VGN	Present (High Dose)	None	None	Present	None	Present (High Dose)	None
LOC	Present	None	None	Present	None	Present	Present
Pupil Size	Normal (1)	Dilated	Dilated	Normal	Constricted	Normal (2)	Dilated (3)
Internal Clock	Slow	Fast	Fast/Slow	Varied	Slow	Fast/Slow	Slow

- SOMA, Quaaludes and certain antidepressants may dilate. Normal but may be dilated. Pupil size may be normal.

## Standardized **Field Sobriety** Notebook



Illinois State Police Alcohol & Substance Testing Section I.S.P. Academy

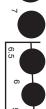
ISP 5-299 (3/18)

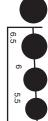
### **PUPIL MEASUREMENT**

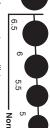
ARIDE D	ARIDE Drug Category Matrix	ory Mat	rix				
	Depressants Stimulants		Hallucinogens	Dissociative Anesthetics	Narcotic Analgesics	Inhalants	Cannabis
HGN	Present	None	None	Present	None	Present	None
VGN	Present (High Dose)	None	None	Present	None	Present (High Dose)	None
LOC	Present	None	None	Present	None	Present	Present
Pupil Size	Normal (1)	Dilated	Dilated	Normal	Constricted	Normal (2)	Dilated (3)
Internal Clock	Slow	Fast	Fast/Slow	Varied	Slow	Fast/Slow	Slow

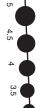












## Standardized **Field Sobriety** Notebook



Illinois State Police Alcohol & Substance Testing Section I.S.P. Academy

## **D.U.I. Offense and Arrest Procedures**

- Initial observations and/or contact with subject
- 2. Driving or Actual Physical Control
- 3. Field Sobriety Tests / PBT
- 4. Arrest or don't arrest decision
- 5. Disposition of vehicle and passengers
- 6. Transportation of subject
- 7. Issue Citation for Driving Under the Influence
- 8. Read Implied Consent (Warning to Motorist)
- 9. 20 minute observation period
- Administer chemical evidential test (breath, blood, or urine)
- 11. Complete Law Enforcement Sworn Report
- Read Miranda Warning and Complete Alcohol Influence Report
- 13. Incarcerate or release

# Custodial Interrogation (Miranda Warning)

Before I a	sk you ar	ny quest	ions it is	my duty
to advise	you of yo	ur Cons	titutional	Rights.

 You have the right to remain silent.
 Anything you say can be used against you in a court of law or other proceedings.
 You have the right to a lawyer for advice before we ask you any questions, and to have him with you during questioning.
 If you cannot afford a lawyer, one will be appointed to represent you before any questioning, if you wish.
 You can decide at any time to exercise these rights and not answer any questions or make any statements.
 Do you understand these Constitutional Rights I have advised you of?

## **D.U.I. Offense and Arrest Procedures**

- Initial observations and/or contact with subject
- 2. Driving or Actual Physical Control
- 3. Field Sobriety Tests / PBT
- 4. Arrest or don't arrest decision
- 5. Disposition of vehicle and passengers
- 6. Transportation of subject
- 7. Issue Citation for Driving Under the Influence
- 8. Read Implied Consent (Warning to Motorist)
- 9. 20 minute observation period
- Administer chemical evidential test (breath, blood, or urine)
- 11. Complete Law Enforcement Sworn Report
- Read Miranda Warning and Complete Alcohol Influence Report
- 13. Incarcerate or release

# Custodial Interrogation (Miranda Warning)

Before I ask you any questions it is my du	ty
to advise you of your Constitutional Rights	3.

io a	dvise you of your Constitutional Fights.
	You have the right to remain silent.
	Anything you say can be used against you in a court of law or other proceedings.
	You have the right to a lawyer for advice before we ask you any questions, and to have him with you during questioning.
	If you cannot afford a lawyer, one will be appointed to represent you before any questioning, if you wish.
	You can decide at any time to exercise these rights and not answer any

questions or make any statements.

Rights I have advised you of?

Do you understand these Constitutional

	Horizontal Gaze Nystagmus
FIELD NOTES:	<ul> <li>Do you have any eye problems or abnormalities?</li> <li>How is your general health?</li> <li>Please remove glasses. (If wearing glasses)     *Are you wearing contacts? (Note if colored)</li> <li>Put your feet together with your hands at the side.</li> <li>Keep your head still and look at the stimulus.</li> <li>Follow the movement of the stimulus with your eyes only.</li> </ul>
	Keep looking at the stimulus until told the test is over.     *Do you understand the instructions?
FIELD NOTES:	Horizontal Gaze Nystagmus
	<ul> <li>Do you have any eye problems or abnormalities?</li> <li>How is your general health?</li> <li>Please remove glasses. (If wearing glasses)     *Are you wearing contacts? (Note if colored)</li> <li>Put your feet together with your hands at the side.</li> <li>Keep your head still and look at the stimulus.</li> <li>Follow the movement of the stimulus with your eyes only.</li> <li>Keep looking at the stimulus until told the test is over.</li> <li>*Do you understand the instructions?</li> </ul>

## Walk and Turn FIELD NOTES: \_\_ • Do you have any physical problems or disabilities? • Place your left foot on the line (real or imaginary). (Demonstrate placement of left foot.) • Place your right foot on the line ahead of the left foot, with the heel of the right foot against the toe of the left foot. (Demonstrate placement of both feet.) • Place your arms down at your sides. (Demonstrate placement of arms at sides.) • Maintain this position until I have completed the instructions. Do not start to walk until told to do so. • Do you understand the instructions so far? \*You must receive some affirmative response before continuing • When I tell you to start, take 9 heel-to-toe steps on the line, turn, and take 9 heel-to-toe steps down the line. (Demonstrate a minimum of 3 heel-to-toe • When you turn, keep your front (lead) foot on the line, and turn by taking series of small steps with the other foot, like this. (Demonstrate the turn and a minimum of 3 heel-to-toe return steps.) • While you are walking, keep your arms at your sides. Watch your feet at all times. • Count your steps out loud. · Once you start walking, don't stop until you have completed the test. \*Do you understand the instructions? • You may begin the test. Walk and Turn FIELD NOTES: \_\_\_\_\_ • Do you have any physical problems or disabilities? • Place your left foot on the line (real or imaginary). (Demonstrate placement of left foot.) • Place your right foot on the line ahead of the left foot, with the heel of the right foot against the toe of the left foot. (Demonstrate placement of both feet.) • Place your arms down at your sides. (Demonstrate placement of arms at sides.) • Maintain this position until I have completed the instructions. • Do not start to walk until told to do so. • Do you understand the instructions so far? \*You must receive some affirmative response before continuing • When I tell you to start, take 9 heel-to-toe steps on the line, turn, and take 9 heel-to-toe steps down the line. (Demonstrate a minimum of 3 heel-to-toe • When you turn, keep your front (lead) foot on the line, and turn by taking series of small steps with the other foot, like this. (Demonstrate the turn and a minimum of 3 heel-to-toe return steps.) • While you are walking, keep your arms at your sides. Watch your feet at all times. • Count your steps out loud. · Once you start walking, don't stop until you have completed the test.

\*Do you understand the instructions?

• You may begin the test.

FIELD NOTES:	 	
FIELD NOTES:	 	

## One Leg Stand

- Please stand with your feet together and your arms down at your sides, like this. (Demonstrate placement of both feet and placement of arms at sides.)
- Do not start to perform the test until I tell you to do so.
- Do you understand the instructions so far? (You must receive some affirmative response before continuing.)
- When I tell you to start, raise either leg with your foot approximately 6 inches off the ground, keeping the foot parallel to the ground. (Demonstrate the position.)
- Keep both legs straight and your arms at your sides.
- While holding that position, count out loud in the following manner: one thousand one, one thousand two, one thousand three, and so on until told to stop. (Demonstrate position and count)
- Keep your arms at your sides at all times and keep watching the raised foot.
- Do you understand? (Make sure subject indicates understanding.)
- Go ahead and perform the test.
   (Officer should always time for 30 seconds.)
   (If subject puts foot down, give instructions to pick the foot up and continue counting from the point at which the foot touched the ground.)

## **Preliminary Breath Test (PBT)**

Officer can request subject to submit to a PBT. The purpose is to demonstrate the association of alcohol with the observable evidence of the subject's impairment. The PBT helps to confirm the chemical basis (alcohol) of the impairment.

## One Leg Stand

- Please stand with your feet together and your arms down at your sides, like this. (Demonstrate placement of both feet and placement of arms at sides.)
- Do not start to perform the test until I tell you to do so.
- Do you understand the instructions so far? (You must receive some affirmative response before continuing.)
- When I tell you to start, raise either leg with your foot approximately 6 inches off the ground, keeping the foot parallel to the ground. (Demonstrate the position.)
- Keep both legs straight and your arms at your sides.
- While holding that position, count out loud in the following manner: one thousand one, one thousand two, one thousand three, and so on until told to stop. (Demonstrate position and count)
- Keep your arms at your sides at all times and keep watching the raised foot.
- Do you understand? (Make sure subject indicates understanding.)
- Go ahead and perform the test.
   (Officer should always time for 30 seconds.)
   (If subject puts foot down, give instructions to pick the foot up and continue counting from the point at which the foot touched the ground.)

### **Preliminary Breath Test (PBT)**

Officer can request subject to submit to a PBT. The purpose is to demonstrate the association of alcohol with the observable evidence of the subject's impairment. The PBT helps to confirm the chemical basis (alcohol) of the impairment.

FIELD NOTES:	FIELD NOTES:
<del></del>	
FIELD NOTES:	FIELD NOTES:

### **ILLINOIS STATE POLICE** Walk & Turn Clues **SFST Field Notes** · Cannot keep balance while listening to instructions (feet must break apart) Name: • Starts too soon (only after told not to start) Report #: \_\_\_ • Stops walking (pauses to regain balance) Date / Time: \_\_\_\_ • Does not touch heel-to-toe (more than ½ inch) Physical problems: • Steps off the line (one foot entirely off the line) • Uses arms to balance (more than 6 inches) Eye problems: \_\_\_ • Improper turn (explain) Location: Weather: Incorrect number of steps (+ or − 9 steps) Surface: Cannot do the test (explain) Witness: \_\_ Notes: TOTAL # of clues \_\_\_\_\_ (criterion is 2 or more) **One Leg Stand Clues Horizontal Gaze Nystagmus** Sways while balancing (side to side \ back & forth) • Uses arms to balance (more than 6 inches) yes 🗌 Equal pupil size no Hopping (keeps 1 foot raised but hops to keep balance) Check Resting nystagmus ves no Equal tracking • Puts foot down (puts foot down 1 or more times) yes \_\_\_ no Notes and Footwear \_\_\_\_ Lack of smooth pursuit left right Clues Distinct & sustained nystagmus TOTAL # of clues \_\_\_\_\_ (criterion is 2 or more) at maximum deviation left \_\_\_ right \_\_\_ \_\_\_\_ which demonstrates the Onset prior to 45 degrees left right PBT Result of association of alcohol with the observable evidence of the TOTAL # of clues \_\_\_\_\_ (criterion is 4 or more) subject's impairment. Vertical nystagmus yes 🗌 no 🗀 **ILLINOIS STATE POLICE** Walk & Turn Clues **SFST Field Notes** · Cannot keep balance while listening to instructions (feet must break apart) Name: • Starts too soon (only after told not to start) Report #: \_\_\_ • Stops walking (pauses to regain balance) Date / Time: • Does not touch heel-to-toe (more than ½ inch) Physical problems: • Steps off the line (one foot entirely off the line) • Uses arms to balance (more than 6 inches) Eve problems: • Improper turn (explain) Location: Weather: • Incorrect number of steps (+ or – 9 steps) Surface: Cannot do the test (explain) Witness: \_\_ TOTAL # of clues \_\_\_\_\_ (criterion is 2 or more) **One Leg Stand Clues Horizontal Gaze Nystagmus** • Sways while balancing (side to side \ back & forth) • Uses arms to balance (more than 6 inches) Equal pupil size yes no Hopping (keeps 1 foot raised but hops to keep balance) Check Resting nystagmus ves no Equal tracking yes \_\_\_ no • Puts foot down (puts foot down 1 or more times) Notes and Footwear \_\_\_\_\_ left right Lack of smooth pursuit Clues Distinct & sustained nystagmus \_\_\_\_ (criterion is 2 or more) TOTAL # of clues \_\_\_\_ left right at maximum deviation \_\_\_\_ which demonstrates the left right Onset prior to 45 degrees PBT Result of association of alcohol with the observable evidence of the TOTAL # of clues \_\_\_\_\_ (criterion is 4 or more) subject's impairment. no 🗌

Vertical nystagmus

yes 🗌

#### **ILLINOIS STATE POLICE** Walk & Turn Clues **SFST Field Notes** Cannot keep balance while listening to instructions (feet must break apart) Name: • Starts too soon (only after told not to start) Report #: • Stops walking (pauses to regain balance) Date / Time: • Does not touch heel-to-toe (more than 1/2 inch) Physical problems: • Steps off the line (one foot entirely off the line) • Uses arms to balance (more than 6 inches) Eye problems: \_\_\_ • Improper turn (explain) Location: Weather: • Incorrect number of steps (+ or – 9 steps) Surface: Cannot do the test (explain) Witness: \_\_ Notes: TOTAL # of clues \_\_\_\_\_ (criterion is 2 or more) One Leg Stand Clues **Horizontal Gaze Nystagmus** • Sways while balancing (side to side \ back & forth) • Uses arms to balance (more than 6 inches) Equal pupil size no 🗌 yes 🔛 • Hopping (keeps 1 foot raised but hops to keep balance) Check Resting nystagmus no 🗌 yes Equal tracking no 🗌 • Puts foot down (puts foot down 1 or more times) yes \_\_\_ Notes and Footwear \_\_\_ Lack of smooth pursuit left right Clues Distinct & sustained nystagmus TOTAL # of clues \_\_\_\_\_ (criterion is 2 or more) at maximum deviation left right which demonstrates the left right Onset prior to 45 degrees PBT Result of association of alcohol with the observable evidence of the TOTAL # of clues \_\_\_\_\_ (criterion is 4 or more) subject's impairment. Vertical nystagmus yes 🔲 no 🔲 **ILLINOIS STATE POLICE** Walk & Turn Clues **SFST Field Notes** Cannot keep balance while listening to instructions (feet must break apart) Name: \_\_\_ • Starts too soon (only after told not to start) Report #: • Stops walking (pauses to regain balance) Date / Time: • Does not touch heel-to-toe (more than ½ inch) Physical problems: • Steps off the line (one foot entirely off the line) • Uses arms to balance (more than 6 inches) Eye problems: • Improper turn (explain) Location: Weather: • Incorrect number of steps (+ or – 9 steps) Surface: Cannot do the test (explain) Witness: \_\_ Notes: TOTAL # of clues \_\_\_\_\_ (criterion is 2 or more) **One Leg Stand Clues Horizontal Gaze Nystagmus** • Sways while balancing (side to side \ back & forth) • Uses arms to balance (more than 6 inches) Equal pupil size yes 🗌 no 🗌 • Hopping (keeps 1 foot raised but hops to keep balance) Check Resting nystagmus yes no 🗌 no 🔲 Equal tracking yes \_\_\_ • Puts foot down (puts foot down 1 or more times) Notes and Footwear \_\_\_\_\_ Lack of smooth pursuit left right Clues Distinct & sustained nystagmus TOTAL # of clues \_\_\_\_\_ (criterion is 2 or more) at maximum deviation left right which demonstrates the left right PBT Result of Onset prior to 45 degrees association of alcohol with the observable evidence of the TOTAL # of clues \_\_\_\_\_ (criterion is 4 or more)

Vertical nystagmus

yes 🔲

no 🔲

subject's impairment.

#### **ILLINOIS STATE POLICE** Walk & Turn Clues **SFST Field Notes** · Cannot keep balance while listening to instructions (feet must break apart) Name: • Starts too soon (only after told not to start) Report #: • Stops walking (pauses to regain balance) Date / Time: \_\_\_\_\_ • Does not touch heel-to-toe (more than ½ inch) Physical problems: • Steps off the line (one foot entirely off the line) • Uses arms to balance (more than 6 inches) Eye problems: \_\_\_ • Improper turn (explain) Location: Weather: Incorrect number of steps (+ or − 9 steps) Surface: Cannot do the test (explain) Witness: \_\_ Notes: TOTAL # of clues \_\_\_\_\_ (criterion is 2 or more) **One Leg Stand Clues Horizontal Gaze Nystagmus** Sways while balancing (side to side \ back & forth) • Uses arms to balance (more than 6 inches) Equal pupil size no yes 🔙 Hopping (keeps 1 foot raised but hops to keep balance) Check Resting nystagmus ves no Equal tracking yes 🗌 • Puts foot down (puts foot down 1 or more times) no Notes and Footwear \_\_\_\_ left right Lack of smooth pursuit Distinct & sustained nystagmus Clues TOTAL # of clues \_\_\_\_\_ (criterion is 2 or more) at maximum deviation left right \_\_\_\_ which demonstrates the left right Onset prior to 45 degrees PBT Result of association of alcohol with the observable evidence of the TOTAL # of clues \_\_\_\_\_ (criterion is 4 or more) subject's impairment. Vertical nystagmus yes 🗌 no 🔲 **ILLINOIS STATE POLICE** Walk & Turn Clues **SFST Field Notes** · Cannot keep balance while listening to instructions (feet must break apart) Name: \_\_\_ • Starts too soon (only after told not to start) Report #: \_\_\_ • Stops walking (pauses to regain balance) Date / Time: • Does not touch heel-to-toe (more than ½ inch) Physical problems: • Steps off the line (one foot entirely off the line) • Uses arms to balance (more than 6 inches) Eve problems: • Improper turn (explain) Location: \_\_\_ Weather: • Incorrect number of steps (+ or – 9 steps) Surface: Cannot do the test (explain) Witness: \_\_ TOTAL # of clues \_\_\_\_\_ (criterion is 2 or more) **One Leg Stand Clues Horizontal Gaze Nystagmus** • Sways while balancing (side to side \ back & forth) • Uses arms to balance (more than 6 inches) Equal pupil size yes no Hopping (keeps 1 foot raised but hops to keep balance) Check Resting nystagmus ves no Equal tracking yes 🗌 no • Puts foot down (puts foot down 1 or more times) Notes and Footwear \_\_\_\_\_ left right Lack of smooth pursuit Clues Distinct & sustained nystagmus \_\_\_\_ (criterion is 2 or more) TOTAL # of clues \_\_\_\_ left right at maximum deviation \_\_\_\_ which demonstrates the left right Onset prior to 45 degrees PBT Result of association of alcohol with the observable evidence of the TOTAL # of clues \_\_\_\_\_ (criterion is 4 or more) subject's impairment. no 🗌 Vertical nystagmus yes 🗌

#### **ILLINOIS STATE POLICE** Walk & Turn Clues **SFST Field Notes** · Cannot keep balance while listening to instructions (feet must break apart) Name: • Starts too soon (only after told not to start) Report #: \_\_\_ • Stops walking (pauses to regain balance) Date / Time: \_\_\_\_\_ • Does not touch heel-to-toe (more than ½ inch) Physical problems: • Steps off the line (one foot entirely off the line) • Uses arms to balance (more than 6 inches) Eye problems: \_\_\_ • Improper turn (explain) Location: Weather: • Incorrect number of steps (+ or – 9 steps) Surface: Cannot do the test (explain) Witness: \_\_ Notes: \_\_\_ TOTAL # of clues \_\_\_\_\_ (criterion is 2 or more) **One Leg Stand Clues Horizontal Gaze Nystagmus** Sways while balancing (side to side \ back & forth) • Uses arms to balance (more than 6 inches) Equal pupil size no 🔙 yes Hopping (keeps 1 foot raised but hops to keep balance) Check Resting nystagmus no ves Equal tracking yes 🗌 no 🗌 • Puts foot down (puts foot down 1 or more times) Notes and Footwear \_\_\_\_ left right Lack of smooth pursuit Distinct & sustained nystagmus Clues TOTAL # of clues \_\_\_\_\_ (criterion is 2 or more) left right at maximum deviation \_\_\_\_\_ which demonstrates the left \_\_\_ right \_\_\_ Onset prior to 45 degrees PBT Result of association of alcohol with the observable evidence of the TOTAL # of clues \_\_\_\_\_ (criterion is 4 or more) subject's impairment. ves 🗌 no 🗌 Vertical nystagmus **ILLINOIS STATE POLICE** Walk & Turn Clues **SFST Field Notes** · Cannot keep balance while listening to instructions (feet must break apart) Name: \_\_\_ • Starts too soon (only after told not to start) Report #: \_\_\_ • Stops walking (pauses to regain balance) Date / Time: \_\_\_\_\_\_ • Does not touch heel-to-toe (more than ½ inch) Physical problems: \_\_\_\_\_ • Steps off the line (one foot entirely off the line) • Uses arms to balance (more than 6 inches) • Improper turn (explain) Eye problems: Location: Weather: • Incorrect number of steps (+ or − 9 steps) Surface: Cannot do the test (explain) Witness: \_\_ Notes: \_\_\_ TOTAL # of clues \_\_\_\_\_ (criterion is 2 or more) **One Leg Stand Clues Horizontal Gaze Nystagmus** • Sways while balancing (side to side \ back & forth) • Uses arms to balance (more than 6 inches) Equal pupil size yes noll Hopping (keeps 1 foot raised but hops to keep balance) Check Resting nystagmus no ves yes 🗌 Equal tracking no 🗌 • Puts foot down (puts foot down 1 or more times) Notes and Footwear \_\_\_\_\_ left right Lack of smooth pursuit Clues Distinct & sustained nystagmus \_\_\_\_ (criterion is 2 or more) TOTAL # of clues \_\_\_\_ left right at maximum deviation left right Onset prior to 45 degrees PBT Result of which demonstrates the association of alcohol with the observable evidence of the TOTAL # of clues \_\_\_\_\_ (criterion is 4 or more) subject's impairment.

Vertical nystagmus

ves 🗌

no 🗀

#### **ILLINOIS STATE POLICE** Walk & Turn Clues **SFST Field Notes** · Cannot keep balance while listening to instructions (feet must break apart) Name: • Starts too soon (only after told not to start) Report #: • Stops walking (pauses to regain balance) Date / Time: \_\_\_\_\_ • Does not touch heel-to-toe (more than ½ inch) Physical problems: • Steps off the line (one foot entirely off the line) • Uses arms to balance (more than 6 inches) Eye problems: \_\_\_\_ • Improper turn (explain) Location: Weather: • Incorrect number of steps (+ or – 9 steps) Surface: Cannot do the test (explain) Witness: \_\_ Notes: \_\_\_ TOTAL # of clues \_\_\_\_\_ (criterion is 2 or more) One Leg Stand Clues **Horizontal Gaze Nystagmus** • Sways while balancing (side to side \ back & forth) • Uses arms to balance (more than 6 inches) Equal pupil size yes 🗌 no l Hopping (keeps 1 foot raised but hops to keep balance) Check Resting nystagmus ves no Equal tracking Puts foot down (puts foot down 1 or more times) yes 🗌 no Notes and Footwear \_\_\_\_\_ left right Lack of smooth pursuit Clues Distinct & sustained nystagmus TOTAL # of clues \_\_\_\_\_ (criterion is 2 or more) left right 🗌 at maximum deviation \_\_\_\_\_ which demonstrates the left 🗌 Onset prior to 45 degrees right 🗌 PBT Result of association of alcohol with the observable evidence of the TOTAL # of clues \_\_\_\_\_ (criterion is 4 or more) subject's impairment. ves 🗌 Vertical nystagmus no 🗀 **ILLINOIS STATE POLICE** Walk & Turn Clues **SFST Field Notes** • Cannot keep balance while listening to instructions (feet must break apart) Name: • Starts too soon (only after told not to start) Report #: \_\_\_ • Stops walking (pauses to regain balance) Date / Time: • Does not touch heel-to-toe (more than ½ inch) Physical problems: • Steps off the line (one foot entirely off the line) • Uses arms to balance (more than 6 inches) Eye problems: \_\_\_\_ • Improper turn (explain) Location: Weather: • Incorrect number of steps (+ or − 9 steps) Surface: Cannot do the test (explain) Witness: \_\_ Notes: \_\_ TOTAL # of clues \_\_\_\_\_ (criterion is 2 or more) One Leg Stand Clues **Horizontal Gaze Nystagmus** • Sways while balancing (side to side \ back & forth) • Uses arms to balance (more than 6 inches) Equal pupil size yes 🗌 no l Hopping (keeps 1 foot raised but hops to keep balance) Check Resting nystagmus ves no 🗌 yes 🗌 Equal tracking no 🗌 • Puts foot down (puts foot down 1 or more times) Notes and Footwear \_\_\_\_\_ left right Lack of smooth pursuit Clues Distinct & sustained nystagmus \_\_\_\_ (criterion is 2 or more) TOTAL # of clues \_\_\_\_ left 🗌 right 🗌 at maximum deviation PBT Result of \_\_\_\_\_ which demonstrates the left right Onset prior to 45 degrees association of alcohol with the observable evidence of the TOTAL # of clues \_\_\_\_\_ (criterion is 4 or more) subject's impairment.

Vertical nystagmus

ves 🗀

no 🗀

#### Walk & Turn Clues **ILLINOIS STATE POLICE SFST Field Notes** · Cannot keep balance while listening to instructions (feet must break apart) Name: • Starts too soon (only after told not to start) Report #: • Stops walking (pauses to regain balance) Date / Time: \_\_\_\_\_ • Does not touch heel-to-toe (more than 1/2 inch) Physical problems: \_\_\_ • Steps off the line (one foot entirely off the line) • Uses arms to balance (more than 6 inches) Eye problems: \_\_\_ • Improper turn (explain) Location: Weather: • Incorrect number of steps (+ or – 9 steps) Cannot do the test (explain) Witness: \_\_ Notes: TOTAL # of clues \_\_\_\_\_ (criterion is 2 or more) One Leg Stand Clues **Horizontal Gaze Nystagmus** • Sways while balancing (side to side \ back & forth) • Uses arms to balance (more than 6 inches) no 🗌 Equal pupil size yes 🗌 Hopping (keeps 1 foot raised but hops to keep balance) Check Resting nystagmus yes no Equal tracking no 🗌 • Puts foot down (puts foot down 1 or more times) yes \_\_\_ Notes and Footwear \_\_\_\_\_ Lack of smooth pursuit left right Distinct & sustained nystagmus Clues TOTAL # of clues \_\_\_\_\_ (criterion is 2 or more) at maximum deviation left right which demonstrates the left right Onset prior to 45 degrees PBT Result of association of alcohol with the observable evidence of the TOTAL # of clues \_\_\_\_\_ (criterion is 4 or more) subject's impairment. Vertical nystagmus yes 🔲 no 🔲 Walk & Turn Clues **ILLINOIS STATE POLICE SFST Field Notes** · Cannot keep balance while listening to instructions (feet must break apart) Name: \_\_\_ • Starts too soon (only after told not to start) Report #: • Stops walking (pauses to regain balance) Date / Time: \_\_\_\_ • Does not touch heel-to-toe (more than ½ inch) Physical problems: • Steps off the line (one foot entirely off the line) • Uses arms to balance (more than 6 inches) Eye problems: • Improper turn (explain) Location: Weather: • Incorrect number of steps (+ or – 9 steps) Cannot do the test (explain) Witness: \_\_ Notes: TOTAL # of clues \_\_\_\_\_ (criterion is 2 or more) One Leg Stand Clues **Horizontal Gaze Nystagmus** • Sways while balancing (side to side \ back & forth) • Uses arms to balance (more than 6 inches) Equal pupil size yes 🗌 no 🗌 • Hopping (keeps 1 foot raised but hops to keep balance) Check Resting nystagmus yes no Equal tracking no 🗌 yes \_\_\_ • Puts foot down (puts foot down 1 or more times) Notes and Footwear \_\_\_\_\_ Lack of smooth pursuit left right Clues Distinct & sustained nystagmus TOTAL # of clues \_\_\_\_\_ (criterion is 2 or more) left right at maximum deviation which demonstrates the left right PBT Result of Onset prior to 45 degrees association of alcohol with the observable evidence of the TOTAL # of clues \_\_\_\_\_ (criterion is 4 or more) subject's impairment.

Vertical nystagmus

yes 🔲

no 🔲

#### Walk & Turn Clues **ILLINOIS STATE POLICE SFST Field Notes** · Cannot keep balance while listening to instructions (feet must break apart) Name: • Starts too soon (only after told not to start) Report #: \_\_\_ • Stops walking (pauses to regain balance) Date / Time: \_\_\_\_\_ • Does not touch heel-to-toe (more than ½ inch) Physical problems: • Steps off the line (one foot entirely off the line) • Uses arms to balance (more than 6 inches) Eye problems: \_\_\_ • Improper turn (explain) Location: Weather: • Incorrect number of steps (+ or – 9 steps) Surface: \_\_ Cannot do the test (explain) Witness: \_\_ Notes: TOTAL # of clues \_\_\_\_\_ (criterion is 2 or more) One Leg Stand Clues **Horizontal Gaze Nystagmus** • Sways while balancing (side to side \ back & forth) • Uses arms to balance (more than 6 inches) Equal pupil size yes 🗌 no Hopping (keeps 1 foot raised but hops to keep balance) Check Resting nystagmus yes no Equal tracking no 🗌 • Puts foot down (puts foot down 1 or more times) yes 🔲 Notes and Footwear \_\_\_\_ Lack of smooth pursuit left right Distinct & sustained nystagmus Clues TOTAL # of clues \_\_\_\_\_ (criterion is 2 or more) at maximum deviation left right which demonstrates the left right Onset prior to 45 degrees PBT Result of association of alcohol with the observable evidence of the TOTAL # of clues \_\_\_\_\_ (criterion is 4 or more) subject's impairment. Vertical nystagmus yes 🔲 no 🔲 Walk & Turn Clues **ILLINOIS STATE POLICE SFST Field Notes** Cannot keep balance while listening to instructions (feet must break apart) Name: \_\_\_ • Starts too soon (only after told not to start) Report #: • Stops walking (pauses to regain balance) Date / Time: \_\_\_\_ • Does not touch heel-to-toe (more than ½ inch) Physical problems: \_\_\_\_\_ • Steps off the line (one foot entirely off the line) • Uses arms to balance (more than 6 inches) Eye problems: • Improper turn (explain) Location: Weather: • Incorrect number of steps (+ or – 9 steps) Surface: Cannot do the test (explain) Witness: \_\_ Notes: TOTAL # of clues \_\_\_\_\_ (criterion is 2 or more) One Leg Stand Clues **Horizontal Gaze Nystagmus** • Sways while balancing (side to side \ back & forth) • Uses arms to balance (more than 6 inches) Equal pupil size yes 🗌 no Hopping (keeps 1 foot raised but hops to keep balance) Check Resting nystagmus no yes Equal tracking no yes 🔲 • Puts foot down (puts foot down 1 or more times) Notes and Footwear \_\_\_\_\_ Lack of smooth pursuit left right Clues Distinct & sustained nystagmus TOTAL # of clues \_\_\_\_\_ (criterion is 2 or more) at maximum deviation left right PBT Result of which demonstrates the left right Onset prior to 45 degrees association of alcohol with the observable evidence of the TOTAL # of clues \_\_\_\_\_ (criterion is 4 or more) subject's impairment.

Vertical nystagmus

yes 🔲

no 🔲

#### Walk & Turn Clues **ILLINOIS STATE POLICE SFST Field Notes** · Cannot keep balance while listening to instructions (feet must break apart) Name: • Starts too soon (only after told not to start) Report #: • Stops walking (pauses to regain balance) Date / Time: \_\_\_\_\_ • Does not touch heel-to-toe (more than 1/2 inch) Physical problems: \_\_\_ • Steps off the line (one foot entirely off the line) • Uses arms to balance (more than 6 inches) Eye problems: \_\_\_ • Improper turn (explain) Location: Weather: • Incorrect number of steps (+ or – 9 steps) Cannot do the test (explain) Witness: \_\_ Notes: TOTAL # of clues \_\_\_\_\_ (criterion is 2 or more) One Leg Stand Clues **Horizontal Gaze Nystagmus** • Sways while balancing (side to side \ back & forth) • Uses arms to balance (more than 6 inches) no 🗌 Equal pupil size yes 🗌 Hopping (keeps 1 foot raised but hops to keep balance) Check Resting nystagmus yes no Equal tracking no 🗌 • Puts foot down (puts foot down 1 or more times) yes \_\_\_ Notes and Footwear \_\_\_\_\_ Lack of smooth pursuit left right Distinct & sustained nystagmus Clues TOTAL # of clues \_\_\_\_\_ (criterion is 2 or more) at maximum deviation left right which demonstrates the left right Onset prior to 45 degrees PBT Result of association of alcohol with the observable evidence of the TOTAL # of clues \_\_\_\_\_ (criterion is 4 or more) subject's impairment. Vertical nystagmus yes 🔲 no 🔲 Walk & Turn Clues **ILLINOIS STATE POLICE SFST Field Notes** · Cannot keep balance while listening to instructions (feet must break apart) Name: \_\_\_ • Starts too soon (only after told not to start) Report #: • Stops walking (pauses to regain balance) Date / Time: \_\_\_\_ • Does not touch heel-to-toe (more than ½ inch) Physical problems: • Steps off the line (one foot entirely off the line) • Uses arms to balance (more than 6 inches) Eye problems: • Improper turn (explain) Location: Weather: • Incorrect number of steps (+ or – 9 steps) Cannot do the test (explain) Witness: \_\_ Notes: TOTAL # of clues \_\_\_\_\_ (criterion is 2 or more) One Leg Stand Clues **Horizontal Gaze Nystagmus** • Sways while balancing (side to side \ back & forth) • Uses arms to balance (more than 6 inches) Equal pupil size yes 🗌 no 🗌 • Hopping (keeps 1 foot raised but hops to keep balance) Check Resting nystagmus yes no Equal tracking no 🗌 yes \_\_\_ • Puts foot down (puts foot down 1 or more times) Notes and Footwear \_\_\_\_\_ Lack of smooth pursuit left right Clues Distinct & sustained nystagmus TOTAL # of clues \_\_\_\_\_ (criterion is 2 or more) left right at maximum deviation which demonstrates the left right PBT Result of Onset prior to 45 degrees association of alcohol with the observable evidence of the TOTAL # of clues \_\_\_\_\_ (criterion is 4 or more) subject's impairment.

Vertical nystagmus

yes 🔲

no 🔲