# SUPPLEMENTAL DATA

# Domestic Related Offenses, Crimes Against Children, Attacks Against School Personnel

In 1996, the Illinois State Police began collecting Supplemental Data statistics as mandated by state statutes. Supplemental Data encompasses domestic related offenses, crimes against children, and attacks against school personnel. Continued training efforts increased agency participation and may have contributed to increases in the number and types of offenses reported in 2011. Despite increased participation achieved in 2011, many agencies in 2012 failed to transition to the on-line reporting system method of submitting Supplemental Data. As a result, almost one hundred fewer agencies submitted data and the number and types of offenses reported in 2012 decreased.

#### **Domestic Related Offenses**

The reporting of domestic related offenses is mandated by Chapter 20 of the Illinois Compiled Statutes, 2630/5.1. Domestic related offenses is defined as <u>any offense</u> attempted or committed where a domestic relationship exists between the victim and offender. Reporting is not limited to the offenses of domestic battery, violation of order of protection, criminal sexual assault, and other offenses generally associated with domestic violence. Domestic relationship is defined as family or household members, including spouses, former spouses, parents, children, stepchildren and other persons related by blood or by present or previous marriage, persons who share or formerly share a common dwelling, persons who have or allegedly have a child in common, persons who have or have had a dating or engagement relationship, and persons with disabilities and their personal care assistants or care givers outside the context of an employee of a public or private care facility. Agencies voluntarily submit domestic disputes where no offense has occurred.

#### **Crimes Against Children**

Although reporting in this category is not mandated by state statute, information is voluntarily submitted by agencies. This information provides statistics used to research the type and frequency of offenses committed against victims aged 16 years and younger.

#### **Attacks Against School Personnel**

The reporting of attacks against elementary and secondary school personnel is mandated by Chapter 105 of the Illinois Compiled Statutes, 5/10-21.7. Select offenses committed against teachers, administrative personnel, and other school personnel by students are reported. Other school personnel includes teacher's aides, bus drivers, hall monitors, custodians, cafeteria workers, etc., who are employed by the school. An attack is defined as the offenses of criminal homicide, aggravated battery, aggravated assault, criminal sexual assault, battery, and assault. The offense need not have occurred on school grounds or during scheduled school day hours, as long as the victim was performing duties associated with their position when the attack occurred. The exception to this rule is when an attack occurs when the victim is not acting in an official capacity; however, the attack is motivated by actions the school personnel took against the student while acting in an official capacity.

## **Domestic Related Offenses** Offense Type Comparison 2011/2012

Crimes by Category	2011 # of Offenses	2011 % of Total	2012 # of Offenses	2012 % of Total
Homicide Offenses	43	0.0%	46	0.0%
Aggravated Criminal Sexual Assault	114	0.1%	77	0.1%
Criminal Sexual Assault	537	0.5%	389	0.4%
Criminal Sexual Abuse	531	0.5%	394	0.4%
Sodomy	5	0.0%	0	0.0%
Other Sex Offenses	70	0.1%	48	0.0%
Robbery	210	0.2%	185	0.2%
Aggravated Battery	698	0.6%	359	0.4%
Battery	1197	1.0%	545	0.5%
Aggravated Domestic Battery	3,290	2.8%	3,397	3.3%
Domestic Battery	67,195	57.5%	59,935	59.0%
Domestic Disturbance	10,377	8.9%	8,086	8.0%
Aggravated Assault	2,054	1.8%	1,634	1.6%
Assault	5,087	4.4%	4,532	4.5%
Intimidation	180	0.2%	166	0.2%
Unlawful Restraint	297	0.3%	230	0.2%
Child Abuse/Neglect/Dependency Offenses	1,237	1.1%	1,034	1.0%
Endanger Life/Health of a Child	875	0.7%	790	0.8%
Child Abandonment	92	0.1%	69	0.1%
Contribute Delinquency of Child	181	0.2%	138	0.1%
Other Offenses Involving Children	1	0.0%	2	0.0%
Kidnapping	173	0.1%	170	0.2%
Unlawful Interference with Visitation	378	0.3%	420	0.4%
Violation of Order of Protection	3,936	3.4%	3,938	3.9%
Telephone Threats/Harassment	7,005	6.0%	5,838	5.7%
Stalking	142	0.1%	135	0.1%
Disorderly Conduct	587	0.5%	606	0.6%
Burglary	459	0.4%	374	0.4%
Theft	2,654	2.3%	2,205	2.2%
Deceptive Practices	230	0.2%	166	0.2%
Financial Exploitation of Elderly	44	0.0%	28	0.0%
Motor Vehicle Theft	114	0.1%	95	0.1%
Arson	17	0.0%	22	0.0%
Criminal Damage	5,436	4.7%	4,614	4.5%
Criminal Trespass	746	0.6%	579	0.6%
Reckless Conduct	87	0.1%	49	0.0%
Reckless Driving	14	0.0%	18	0.0%
Weapon Offenses	16	0.0%	33	0.0%
All Other Offenses	499	0.4%	292	0.3%
TOTAL	116,808	100.0%	101,638	100.0%

## **Domestic Related Offenses**

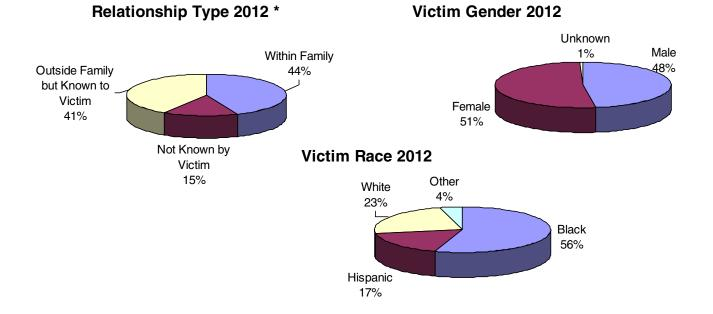
Relationship	Category	Category	Relationship	Percent		
Туре	Туре	Percent	(Victim to Offender)	of Total		
	Marital	17.7%	Spouse	15.1%		
	Maritar	17.770	Ex-Spouse	2.6%		
			Parent	9.7%		
			Step-Parent	0.8%		
			Grandparent	0.7%		
	Parental/Child	21.0%	Child	7.6%		
Family			Step-Child	0.9%		
			Grandchild	0.3%		
			Child of Boyfriend/Girlfriend	1.0%		
	Other Family	11.0%	Sibling	6.4%		
			Step-Sibling			
			In-Law			
			Other Family	3.6%		
		50.3%	Dating Relationship	20.3%		
	Other Domestic		Ex-Dating Relationship	8.6%		
Other			Live-In	10.8%		
			Ex-Live-In	1.1%		
			Child in Common with Offender	6.7%		
			Roommate	2.6%		
			Caretaker	0.1%		

#### **Relationship Type**

Percentages may not sum to 100 due to rounding.

\* Due to software issues, the "Relationship Type" is unavailable from the Chicago Police Department data and is not represented in the "Domestic Crimes by Relationship" tables.

## **Crimes Against Children**



#### Victim by Age

	2011	2011 2012		2012
Age	# of Offenses	% of Total	# of Offenses	% of Total
Under 1	313	1.2%	261	1.1%
1	503	1.9%	393	1.7%
2	478	1.8%	465	2.0%
3	563	2.2%	517	2.2%
4	557	2.1%	549	2.3%
5	570	2.2%	528	2.2%
6	543	2.1%	592	2.5%
7	627	2.4%	547	2.3%
8	639	2.5%	587	2.5%
9	782	3.0%	711	3.0%
10	1,018	3.9%	909	3.9%
11	1,419	5.5%	1,246	5.3%
12	1,913	7.4%	1,788	7.6%
13	2,784	10.7%	2,520	10.7%
14	3,581	13.8%	3,461	14.7%
15	4,473	17.3%	4,046	17.2%
16	5,144	19.9%	4,468	18.9%
TOTAL	25,907	100.0%	23,588	100.0%

Percentages may not sum to 100 due to rounding.

\* Due to software issues, the "Relationship Type" is unavailable from the Chicago Police Department data and is not represented in the "Domestic Crimes by Relationship" tables.

# **Crimes Against Children**

Crimes by Category	Ages Under 1 To 5 Years	Ages 6 to 12 Years	Ages 13 to 16 Years	Total
Homicide Offenses	11	3	47	61
Aggravated Criminal Sexual Assault	44	48	97	189
Criminal Sexual Assault	121	236	405	762
Criminal Sexual Abuse	208	378	458	1,044
Other Sex Offenses	14	76	97	187
Robbery	18	229	1,185	1,432
Aggravated Battery	112	256	1,068	1,436
Battery	113	1,763	4,377	6,253
Aggravated Domestic Battery	36	34	122	192
Domestic Battery	431	946	1,978	3,355
Domestic Disturbance	46	106	261	413
Aggravated Assault	34	163	431	628
Assault	50	352	871	1,273
Intimidation	2	5	16	23
Unlawful Restraint	1	5	9	15
Child Abuse/Neglect/Dependency Offenses	414	407	212	1,033
Endanger Life/Health of a Child	612	286	80	978
Child Abandonment	46	34	8	88
Contribute Delinquency of Child	62	47	71	180
Other Offenses Involving Children	0	2	0	2
Kidnapping	86	108	90	284
Unlawful Interference with Visitation	20	30	5	55
Violation of Order of Protection	58	117	124	299
Telephone Threats/Harassment	23	99	372	494
Stalking	0	2	10	12
Disorderly Conduct	9	79	204	292
Burglary	19	45	105	169
Theft	47	360	1,301	1,708
Deceptive Practices	2	6	30	38
Motor Vehicle Theft	2	11	7	20
Arson	15	5	14	34
Criminal Damage	28	26	100	154
Criminal Trespass	4	11	30	45
Reckless Conduct	8	13	33	54
Reckless Driving	1	4	1	6
Weapon Offenses	2	2	14	18
All Other Offenses	14	86	262	362
ΤΟΤΑΙ	2,713	6,380	14,495	23,588

## Offense Type by Victim Age Group 2012

# Crimes Against Children

Offense Type Comparison 2011/2012

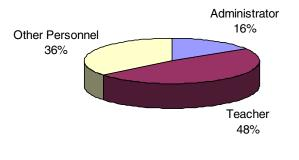
Crimes by Category	2011 # of Offenses	2011 % of Total	2012 # of Offenses	2012 % of Total
Homicide Offenses	48	0.2%	61	0.3%
Aggravated Criminal Sexual Assault	255	1.0%	189	0.8%
Criminal Sexual Assault	809	3.1%	762	3.2%
Criminal Sexual Abuse	1,080	4.2%	1,044	4.4%
Sodomy	4	0.0%	0	0.0
Other Sex Offenses	192	0.7%	187	0.8%
Robbery	1,492	5.8%	1,432	6.1%
Aggravated Battery	1,493	5.8%	1,436	6.1%
Battery	7,100	27.4%	6,253	26.5%
Aggravated Domestic Battery	170	0.7%	192	0.8%
Domestic Battery	3,864	14.9%	3,355	14.2%
Domestic Disturbance	647	2.5%	413	1.8%
Aggravated Assault	717	2.8%	628	2.7%
Assault	1,338	5.2%	1,273	5.4%
Intimidation	13	0.1%	23	0.1%
Unlawful Restraint	34	0.1%	15	0.1%
Child Abuse/Neglect/Dependency Offenses	1,068	4.1%	1,033	4.4%
Endanger Life/Health of a Child	1,048	4.0%	978	4.1%
Child Abandonment	115	0.4%	88	0.4%
Contribute Delinquency of Child	214	0.8%	180	0.8%
Other Offenses Involving Children	1	0.0%	2	0.0%
Kidnapping	359	1.4%	284	1.2%
Unlawful Interference with Visitation	52	0.2%	55	0.2%
Violation of Order of Protection	240	0.9%	299	1.3%
Telephone Threats/Harassment	618	2.4%	494	2.1%
Stalking	19	0.1%	12	0.1%
Disorderly Conduct	309	1.2%	292	1.2%
Burglary	247	1.0%	169	0.7%
Theft	1,781	6.9%	1,708	7.2%
Deceptive Practices	28	0.1%	38	0.2%
Motor Vehicle Theft	18	0.1%	20	0.1%
Arson	33	0.1%	34	0.1%
Criminal Damage	132	0.5%	154	0.7%
Criminal Trespass	30	0.1%	45	0.2%
Reckless Conduct	75	0.3%	54	0.2%
Reckless Driving	4	0.0%	6	0.0%
Weapon Offenses	12	0.0%	18	0.1%
All Other Offenses	248	1.0%	362	1.5%
TOTAL	25,907	100.0%	23,588	100.0%

# Attacks Against School Personnel

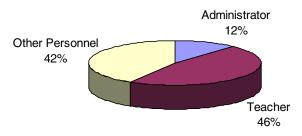
.,,,,,,,,,,,,,,,,,,,,,,,,,,,,,,,,,,,,,,					
Crimes by Category	2011 # of Offenses	2011 % of Total	2012 # of Offenses	2012 % of Total	
Homicide Offenses	0	0.0%	0	0.0%	
Criminal Sexual Assault	0	0.0%	0	0.0%	
Aggravated Battery	457	20.3%	367	21.2%	
Battery	954	42.5%	679	39.2%	
Aggravated Assault	718	32.0%	556	32.1%	
Assault	118	5.3%	131	7.6%	
TOTAL	2,247	100.0%	1,733	100.0%	

#### Type of Offenses

### Victim Type 2011



## Victim Type 2012



## 2012/2011 Comparison by Day of Week

